#### THE SCHOOL DISTRICT OF OSCEOLA COUNTY, FLORIDA

817 Bill Beck Boulevard • Kissimmee • Florida 34744-4492 Phone: 407-870-4600 • Fax: 407-870-4010 • www.osceolaschools.net

#### **SCHOOL BOARD MEMBERS**

District 1 - Teresa "Terry" Castillo - Vice Chair 407-577-5022

District 2 - Bethzaida Garcia

689-318-7667

District 3 - Anthony Cook

689-318-7690 District 4 - Heather Kahoun - Chair

689-241-7822

District 5 - Paula Bronson

689-318-7674



#### Agenda

#### **Business Advisory Board Meeting**

Bill Collins Conference Room 817 Bill Beck Blvd. Kissimmee, FL 34744

Wednesday, May 28, 2025 7:30 A.M.

- 1. Approve Minutes of March 26, 2025
- 2. Review Impact Fee & Sales Tax Report
- 3. Budget Update
- 4. Facilities Update
- 5. Next regular meeting: July 23, 2025

Dr. Mark Shanoff

**Superintendent of Schools** 

#### BUSINESS ADVISORY BOARD MINUTES MARCH 26, 2025

Members Present: Mel Welch, Richard Brown, Robert Bass, Greg Filak, Clyde Wells, and Olga Sanchez

**Fuentes** 

Member Absent: Shawn Hindle

Others/Guests: School Board Member Bronson, Sarah Graber, Dave Sharma, Scott Knoebel, Peter

Thorne, Mari Espinal, Sarah Koren, Joan Van Sickle, Michelle Welch, Sandra Avant, and

Luz Skerrett

**Location:** Transportation East

Mr. Welch called the meeting to order.

#### Minutes

The minutes from February 19, 2025, meeting were approved with all ayes.

#### Reappointment

The Osceola Board of County Commissioners has reappointed Mr. Shawn Hindle and Mr. Richard Brown to a new two-year term beginning April 1, 2025 and ending March 31, 2027.

#### • Facilities Update & Planning Department

Mr. Sharma presented Facilities Program updates on major projects, summer projects and current challenges.

Discussion on the challenges with road access for HS-AAA and Bluebird Parkway.

Staff briefed the Board on market conditions and the impact potential tariffs would have on the budget for current and future capital projects.

Staff provided an update on the Half Penny Sales Tax Program, real estate, and strategic plan alignment.

Aerial pictures were presented on Projects in Design and Projects in Construction for the following:

- Cross Prairie K-8 School (Kindred Area) New Construction
- HS "AAA" New Construction
- East Osceola Transportation and Operations New Construction
- OCSA Comprehensive Renovation
- West Osceola Transportation and Operations New Construction
- Reedy Creek Elementary School Comprehensive Renovation
- OCHS Track Resurfacing
- Bellalago Academy HVAC Upgrades/Replacements

#### BUSINESS ADVISORY BOARD MINUTES MARCH 26, 2025

- Bellalago Academy Gym Roof
- St. Cloud HS Covered Area
- School Board Room

Mr. Sharma provided an update on the 2016 referendum on the half-penny sales tax. Staff expressed concerns in regard to the District facing drastic increases related to capital expenditures and fixed capital expenses as a result of prospective tariffs on construction materials. Staff stated infrastructure improvement projects are prioritized based on facility condition assessment and projects with the greatest need.

Board member Welch requested communication material on talking points of the sales tax program to let the community know where their sales tax dollars are being spent and the need for continued support of the district's sales tax program.

#### • Impact Fee and Sales Tax Reports

Staff reviewed the Impact Fee & Sales Tax Reports for the period ending January 31, 2025.

#### Budget

Staff stated that the district is working on its 5-year Capital Plan and recognizes that adjustments will be necessary to prioritize future project budget increases based on current patterns. Staff indicated that the District is engaged in negotiations with the union and is closely monitoring legislative activity that could impact federal funds and potentially have fiscal ramifications.

A tour of East Osceola Transportation and Operations was provided by Mr. Jefferson Smith.

#### • BAB Meeting Dates

The Business Advisory Board has agreed to meet the 4th Wednesday of every month. The next meeting will be held on Wednesday, April 23, 2025, at 7:30 a.m. at the Bill Collins Conference Room.

#### SDOC Business Advisory Board Impact Fee Revenue For the period ending 4/30/2025

					Fiscal Ye	ear					
	2020 - 20	21	2021 - 20	22	2022 - 20	)23	2023 - 20	24	2024 - 2025		
MONTH	Revenue	Units	Revenue	Units	Revenue	Units	Revenue Units		Revenue	Units	
Jul	\$ 6,324,659	675	\$ 7,867,108	1,084	\$ 5,415,807	528	\$ 9,238,121	843	\$ 4,276,668	390	
Aug	6,155,126	586	14,050,633	1,461	9,012,245	854	7,302,254	654	5,269,667	466	
Sep	5,030,351	541	7,078,583	638	4,335,991	413	5,245,359	491	3,699,529	337	
Oct	7,071,236	887	14,931,045	1,357	5,300,219	546	4,510,898	398	3,581,648	301	
Nov	4,633,389	492	5,234,658	498	4,647,570	453	3,816,927	357	8,215,621	681	
Dec	5,074,262	563	5,604,214	522	6,772,930	602	4,621,355	451	12,791,547	1,095	
Jan	3,681,511	398	7,663,602	749	5,414,026	502	6,632,104	599	9,396,999	793	
Feb	5,068,058	548	5,186,827	625	9,659,271	971	4,362,748	531	4,288,896	381	
Mar	9,076,345	858	14,706,633	1,385	13,368,299	1,228	3,571,020	310	4,801,171	445	
Apr	9,651,165	1,152	13,532,094	1,491	9,115,326	811	11,238,198	964	6,056,787	485	
May	11,320,247	1,065	9,256,530	636	10,021,126	899	9,678,099	824			
Jun	10,042,573	958	5,840,977	544	15,119,365	1,338	6,693,414	595			
TOTAL	\$ 83,128,923	8,723	\$ 110,952,905	10,990	\$ 98,182,176	9,145	\$ 76,910,497	7,017	\$ 62,378,533	5,374	

Number of Unit	s Detail			
		Osceola	City of	City of St
Dwelling	Total Units	County	Kissimmee	Cloud
Single Family	346	239	17	90
SF-S/T rental	1	1	0	0
SF-Credits	0	0	0	0
Townhomes	26	20	0	6
TH-S/T rental	0	0	0	0
Condominiums	0	0	0	0
Multifamily	110	110	0	0
Mobile Homes	2	2	0	0
Total	485	372	17	96

Budget	
Forecast	\$ 70,000,000

#### SDOC Business Advisory Board Impact Fee Credits Issued For the period ending 4/30/2025

Entity	Beg. Balance	Previously Issued	YTD	Ending Balance
AMH Development, LLC	1,015,000		1,015,000	-
D.R. Horton	5,795,531	2,133,979	3,661,552	-
Edgewater Property Florida Holdings, LLC	8,887,702	7,397,850	1,489,852	-
Tavistock East III, LLC	6,327,500	3,135,180	1,769,339	1,422,981
Tohoqua Development Group2, LLC	7,908,750	3,263,347	1,875,098	2,770,305
TOTAL	\$ 29,934,483	\$ 15,930,356	\$ 9,810,841	\$ 4,193,286

#### SDOC Business Advisory Board Impact Fee Expenditures For the period ending 4/30/2025

		Fiscal Year			
PROJECT NAME	2020 - 2021	2021 - 2022	2022 - 2023	2023 - 2024	2024-2025
Buses	113,116		2,001,708	277,228	
Canoe Creek K-8	14,598,151	4,617,185	24,019	410	
Discovery Intermediate Space Reconfiguration					
Harmony Middle School - "Middle School AA"	52,692				
Harmony High School Space Reconfiguration		504,181	1,016,581	20,019	
Island Village Elementary "A"	23,725	1,811,046	29,028,347	2,013,549	13,683
Kindred Area K-8 "AA"			473,539	16,124,924	32,522,003
Knights Point K8 "BB"		9,419,755	13,848,540	47,765,021	1,721,056
Land-Nova Road a/k/a Newman property	8,150,000				
Land-Old Hickory Road			106,084		
Land-Sunbridge			193,887		
Land				10,130,067	
Narcoossee Middle School Space Reconfiguration			640,730	1,226,846	7,000
NeoCity Academy			5,038,029	22,822,403	2,111,872
Nova Road "AAA"			513,102	4,767,206	34,765,754
Poinciana High School Wing Addition	1,656,129	2,100			
Roan Bridge "DD"			739,407	633,201	103,710
St Cloud High School Wing Addition		365	2,218,612	9,535,555	232,776
St Cloud High School Wing - Covered Lunch Area				18,871	161,174
Tohopekaliga High School	9,350				
Voyager K8 "CC" (Sunbridge area)		1,364,646	14,421,929	38,082,453	3,370,508
TOTAL	\$ 24,603,163	\$ 17,719,278	\$ 70,264,514	\$ 153,417,753	\$ 75,009,536

	Fiscal Year												
MONTH	2020 - 2021	2021 - 2022	2022 - 2023	2023 - 2024	2024 - 2025								
Jul	\$ 2,707,399	\$ 4,233,071	\$ 3,224,214	\$ 3,239,218	\$ 5,705,017								
Aug	1,882,705	3,005,749	3,278,521	3,227,192	3,212,357								
Sep	1,675,718	2,424,595	2,877,151	2,777,061	2,938,327								
Oct	2,964,929	3,958,839	4,801,845	5,072,386	5,385,397								
Nov	1,911,260	2,621,067	3,079,526	2,974,019	3,048,889								
Dec	1,940,911	2,787,349	3,011,186	3,051,827	3,354,404								
Jan	3,485,166	5,332,327	5,974,052	6,007,346	6,229,917								
Feb	1,999,027	2,641,496	3,135,122	3,147,668	3,182,488								
Mar	2,045,878	2,917,219	3,238,785	3,349,400	3,313,674								
Apr	4,174,227	5,835,995	6,141,345	6,471,866	6,502,178								
May	2,805,030	3,344,635	3,408,653	3,224,181									
Jun	2,731,593	5,106,584	5,156,604	3,282,542									
TOTAL	\$ 30,323,843	\$ 44,208,926	\$ 47,327,004	\$ 45,824,706	\$ 42,872,648								

Budget	
Forecast	\$ 44,000,000

					Fiscal Year				
Type of Expenditure	2020-2021		2021-2022 2022-2023		2023-2024		2024-2025		
Debt Service	\$ 7,779,523	\$	15,090,580	\$	15,136,099	\$	15,138,977	\$	15,153,278
Comprehensive Renovations									
•									42.010
Boggy Creek Elementary School	2 745 201		20.000		7 500				42,810
Denn John Middle School	2,745,381		20,900		7,500		25 600 175		
Gateway High School	756,836		3,799,685		50,415,758		35,680,175		
Michigan Avenue Elementary School	1,152,483		-		17,520		7,280		7 020 616
Osceola County School of the Arts	16,233		10 5 40		396		373,941		7,938,619
Reedy Creek Elementary School St. Cloud Middle School	8,923,615	_	10,548		16,235 10,000		644,618 15,150		1,380,800
Subtotal Comprehensive Renovations	\$ 13,594,548	1	3,831,132	\$	50,467,409	\$	36,721,164	\$	9,362,229
Subtotal Comprehensive Renovations	3 13,334,348		3,031,132	٧	30,407,403	٧	30,721,104	,	3,302,22.
Maintenance & Renovation projects									
Carpet Replacements/Flooring									
Adult Learning Center	\$ 36,153	\$	-	\$	-	\$	-	\$	-
Celebration K-8 School	127,599.00		167,707.00						
Chestnut Elementary School	188,853.00		110,489.00						
Cypress Elementary School	36,132								
Flora Ridge Elementary School					200,579		135,631		
Harmony Community School	220,152		66,664						
Highlands Elementary					55,879				
Kissimmee Middle School	71,809								
KOA Elementary	121,443								
Lakeview Elementary School			201,235		106,148				
Liberty High School					119,747				
Mill Creek Elementary	155,704		158,838						
Narcoossee Elementary School	237,993		27,668						
Neptune Elementary School	16,107				197,069		131,345		
New Beginnings							86,085		54,59
оТЕСН									165,51
Poincina High School	104,574								
St Cloud Elementary	291,195								
St Cloud High School							281,405		228,56
Sunrise Elementary School	43,314								
Westside K-8					133,968				
Zenith	31,075								
Chiller Replacements/BAS									
Boggy Creek Elementary School	138,423								
Celebration High School	232,029								
Central Elementary School	547,169								
Chestnut Elementary School					41,970		937,662		
Cypress Elementary School	391								
Discovery Intermediate School									
Flora Ridge Elementary School	290,548								
Horizon Middle School									15,00
Kissimmee Middle School							299		15,57
Narcoossee Middle School	264,718		6,186						
оТЕСН			768		408,040		4,550		
Partin Settlement Elementary School	492,135								
Poinciana High School	206,953		900						8

ı				Fiscal Year			
ı	Type of Expenditure	2020-2021	2021-2022	2022-2023	2023-2024	2024-2025	
66	Reedy Creek Elementary School				476,475	43,306	
67	St. Cloud High School	355,666					
68	Sunrise Elementary School			48,210	783,991		
69	Ventura Elementary School				862,099	139,775	
70	Fencing/Gates						
71	Adult Learning Center	6,285					
73	Canoe Creek K8		1,382				
76	Central Elementary School		7,431	5,953			
79	Discovery Intermediate School	12,271					
81	Flora Ridge Elementary School		15,922				
86	Highlands Elementary	7,735					
88	Kissimmee Elementary School	24,628		46,424		65,671	
89	Kissimmee Middle School	6,911			162	195,449	
90	KOA Elementary		2,269	2,682	30,557		
91	Lakeview Elementary School	12,883			6,540		
92	Liberty High School	16,333	5,996				
93	Michigan Avenue Elementary School	2,185					
94	Mill Creek Elementary	8,350	1,966				
95	Narcoossee Middle School			22,683			
96	Neptune Elementary School	10,504	4,103				
98	Osceola High School			79,972		11,596	
99	Parkway Middle School	4,785			10,313		
100	Partin Settlement Elementary School					916	
103	Poinciana Elementary School	16,746					
104	Poinciana High School					31,958	
105	Reedy Creek Elementary School	1,947					
108	St. Cloud Middle School	1,101					
109	Sunrise Elementary School						
110	Thacker Avenue Elementary			53,892			
111	Tohopekaliga High School					15,954	
112	Ventura Elementary School				1,030	38,818	
113	Westside K-8	4,806					
114	Zenith			32,927			
116	HVAC Repairs/Replacements/AHU						
117	Admin	68	5,398				
118	Adult Learning Center					33,675	
119	Canoe Creek K8					106,486	
120	Celebration High School				362,720	215	
121	Celebration K-8 School				111,891	257,144	
122	Central Elementary School				265,514	574,770	
123	Cypress Elementary School			1,600,610	3,084,884	918,126	
124	Deerwood Elementary School		77,785				
125	Discovery Intermediate School						
126	Exceptional Student Education					235,242	
127	Harmony High School			82,957	1,059,244	1,515,743	
128	Hickory Tree Elementary School			211,136	8,530		
129	Horizon Middle School	1,891,622	867,237	36,020			
131	Kissimmee Middle School	1,906,674	868,821	35,945			
132	Lakeview Elementary School		200,947	175,059	33,288		

				Fiscal Year			
	Type of Expenditure	2020-2021	2021-2022	2022-2023	2023-2024	2024-2025	
.33	Liberty High School	3,006			332,678		
.35	Narcoossee Middle School				652,018	133,840	
.36	Neptune Middle School	11,798	38,998			33,748	
.37	Osceola High School			3,520	394,309		
.38	oTECH	35,865	120,219	1,945	142,022	190,228	
.39	Parkway Middle School	•	,	,	313,706	688,264	
40	Partin Settlement Elementary School		144,467	9,930	21,150	14,850	
41	PATHS		111,107	3,330	21,130	215	
	Pleasant Hill Elementary School		47,264		215,822	548,163	
.42	·		47,204			· · · · · · · · · · · · · · · · · · ·	
.43	Poinciana High School	20.074			203,142	406,206	
.45	Ventura Elementary School	38,971					
46	Zenith				82,457	144,667	
.47	Painting, lighting, fans, windows, stage, etc.						
49	Celebration High School		40,205				
.50	Celebration K-8 School	38,093	64,347				
.51	Central Elementary School	24,483	2,018				
.52	Chestnut Elementary School		58,448	3,000			
.53	Cypress Elementary School	89,846	27,147				
.54	Deerwood Elementary School	12,471	18,783				
.55	Denn John Middle School	,	,		7,984		
.56	Discovery Intermediate School		365,165	187,306	7,304		
	,	9	303,103	187,300			
.57	East Lake Elementary School	9		77.050			
.58	Flora Ridge Elementary School			77,059			
.60	Harmony Community School		72,400				
.61 .62	Harmony High School Hickory Tree Elementary School		13,168	14,758	1,771		
.63	Highlands Elementary		58,000	112,371	1,771		
.64	Horizon Middle School	15,693	43	112,071	25,354	4,791	
.65	Kissimmee Elementary School		4,758	706			
.66	Kissimmee Middle School	64,550	6,807	10,009			
.67	KOA Elementary	31,806					
.68	Lakeview Elementary School		638	86,436	72,085	247 227	
.69 .70	Liberty High School  Mill Creek Elementary	53,907	30,021		72,085	317,327	
.70	Narcoossee Elementary School	33,307	59,150				
72	Narcoossee Middle School		55,255	72,575	26,300		
.75	New Beginnings		52,000				
.76	Osceola High School	9,000			191,121	409,616	
.78	oTECH			10,348			
.79	Parkway Middle School				20,236	70.024	
.80 .81	Partin Settlement Elementary School Pleasant Hill Elementary School	7,951			663	79,831	
.83	Poinciana High School	1,487,487	26,230	289			
.86	St. Cloud Elementary School	, , , , , ,	3,661		199,678		
.87	St. Cloud High School	162,424	22,650			158,290	
.88	Sunrise Elementary School	61,352					
.89	Thacker Avenue Elementary			2.215	93,161		
.90	Ventura Elementary School			9,613	21,276		
.91 .92	Westside K-8 Zenith				137,700 47,674	45,151	
.92	Parking Lot/ Bus Loop /Drainage/ Field-Track				77,074	73,131	
.94	Adult Learning Center	6,470					
.96	Celebration High School	7,899					
.97	Central Elementary School	6,707					
00	Cypress Elementary School				11,723	125,868	

						iscal Year			
	Type of Expenditure	2020-2021	2	2021-2022	- 2	2022-2023	2023-2024	2	2024-2025
203	Harmony Community School								
204	Harmony High School						32,172		
207	Kissimmee Middle School						10,000		
208	Lakeview Elementary School	105,680							
209	Liberty High School	387,554				182,150			
210	Michigan Avenue Elementary School						3,764		
212	Narcoossee Elementary School	8,575							
213	Narcoossee Middle School	10,919							
214	Neptune Elementary School	7,357							
215	New Beginnings						15,713		215,986
216	Osceola High School								235,735
217	oTECH	10,579							
218	Parkway Middle School	7,914					197,423		917
220	Reedy Creek Elementary School	7,055					,		
221	Thacker Avenue Elementary	1,,,,,,				12,021			
222	Transportation						7,487		
223	Ventura Elementary School					3,786	7,107		
225	Renovations/Playgrounds/Other					3,700			
226	Central Elementary School	47,425							
227	Cypress Elementary School	47,423							283,883
227	Deerwood Elementary School	59,000		40,704					283,883
	Harmony Community School	33,000		40,704			297,652		384,049
230	Horizon Middle School	7,380		122 520			297,032		364,049
231		7,380		123,520 3,970					
232	Lakeview Elementary School			3,970		126 105			
233	Mill Creek Elementary					136,105			
234	Poinciana Elementary	70.754				136,323			07.554
235	Poinciana High School	72,754							97,554
236	Reedy Creek Elementary School	25,600							
237	St Cloud Elementary	23,373							
239	Thacker Avenue Elementary			70,660					
240	Roofing/Gutters/Covered walkways								
241	Boggy Creek Elementary School	4,709				1,112	18,789		
244	Countywide	21,575							
245	Cypress Elementary School	4,918							
247	Discovery Intermediate School	93,272							
248	Flora Ridge Elementary School						185		-
249	Gateway High School								
250	Hickory Tree Elementary School								
251	Kissimmee Elementary School								
252	Lakeview Elementary School								48,080
253	Narcoossee Middle School	108,896							
254	Neptune Elementary School						288		77,904
257	PATHS						48,814		
259	Ross E. Jeffries Campus			136,870		4,734			
260	Special Programs						23,280		
263	Zenith						-		193,508
264	Safety & Security Equipment & software	1,140,922		805,392		1,047,025	656,826		313,761
265	Security Modifications and improvements	1,135,416		296,169		9,464	804,124		2,406,203
266	Technology Infrastructure and equipment	911,184		690,167		4,410,062	2,364,555		1,804,606
	Subtotal Other	\$ 14,517,814	\$	6,243,753	\$	10,240,514	\$ 16,369,317	\$	14,037,392
	TOTAL	\$ 35,891,885	\$	25,165,465	\$	75,844,022	\$ 68,229,458	\$	38,552,899

# SDOC Business Advisory Board Infrastructure Sales Surtax Revenue (1/4 Cent) For the period ending 4/30/2025

			Fiscal Year			
MONTH	2020 - 2021	2021 - 2022	2022 - 2023	2023 - 2024	2024 - 2025	
Jul	\$ 1,353,919	\$ 2,120,111	\$ 1,612,100	\$ 1,621,327	\$ 2,854,134	
Aug	940,105	1,503,529	1,639,932	1,613,946	1,606,198	
Sep	838,579	1,212,424	1,438,628	1,388,582	1,469,174	
Oct	1,482,953	1,979,577	2,401,219	2,537,149	2,692,970	
Nov	954,858	1,311,662	1,539,828	1,487,033	1,525,754	
Dec	971,622	1,395,830	1,505,547	1,525,938	1,677,196	
Jan	1,742,835	2,667,069	2,987,051	3,003,700	3,114,956	
Feb	1,000,240	1,321,925	1,567,638	1,573,813	1,591,236	
Mar	1,023,877	1,458,896	1,620,889	1,674,714	1,656,885	
Apr	2,085,479	2,921,910	3,070,782	3,237,811	3,251,186	
May	1,405,131	1,679,869	1,704,516	1,617,360		
Jun*	1,365,888	2,553,311	2,579,397	1,641,524		
TOTAL	\$ 15,165,486	\$ 22,126,113	\$ 23,667,527	\$ 22,922,897	\$ 21,439,689	

Budget	
Forecast	\$ 22,000,000

# SDOC Business Advisory Board Infrastructure Sales Surtax Expenditures (1/4 Cent) For the period ending 4/30/2025

	Fiscal Year									
Type of Expenditure	2020-2021		2021-2022		2022-2023		2023-2024		2024-2025	
Debt Service	\$	6,568,081	\$	6,576,731	\$	6,590,001	\$	8,061,546	\$	1,283,545
Other:										
Athletic Facilities	\$	-	\$	-	\$	-	\$	1,500,065	\$	1,027,475
Buildings - Transportation East				61,606		1,036,592		14,059,541		17,128,228
Buildings - Transportation West				354		580,566		1,431,250		6,176,292
Buses						4,500,000		5,455,513		142,059
Fuel Systems				269,981						
Narcoossee Elementary Bus Loop						7,945		15,745		3,929
Neptune Elementary Traffic Solution						976,849		932,261		
Neptune Middle Bus Loop						24,838		1,282,096		1,438,186
Prof Dev Parking Lot										13,253
Renovations - Canoe Creek		6,922,315		3,575,898		126,055		2,700		
SCHS Synthetic Turf Stadium						91,394		2,074,063		275
Site improvements				123,530						
Technology										75,150
White Fleet		83,748		305,146		506,130		756,926		748,920
Subtotal Other:	\$	7,006,063	\$	4,336,515	\$	7,850,369	\$	27,510,160	\$	26,753,767
TOTAL	\$	13,574,144	\$	10,913,246	\$	14,440,370	\$	35,571,706	\$	28,037,312



# **Facilities Update**

#### **Dave Sharma**

**Chief Facilities Officer** 

#### Joan Van Sickle

Director of Design & Construction

**Business Advisory Board** 

May 28, 2025



#### **Agenda**

- 1. Facilities Program Update
- 2. Map Project Locations
- 3. K-8 Kindred "AA" New Construction
- 4. HS "AAA" New Construction
- 5. Transportation West New Construction
- 6. Misc. Projects

#### **Facilities Program Update**

<ul> <li>Projects in Planning</li> </ul>	\$ 7,000,000
--	--------------

- Projects in Design \$127,197,212
- Projects in Construction \$594,006,566
- Current Program \$728,203,778

## **Projects in Planning**

<u>Project</u>	<u>Budget</u>	Proposed Opening
OCSA Healthy Way and OCSA Bus Route	\$ 4,000,000	26/27
HZMS- Pump Room Retro	\$ 1,500,000	TBD
KMMS- Pump Room Retrofit	\$ 1,500,000	TBD

TOTAL \$ 7,000,000

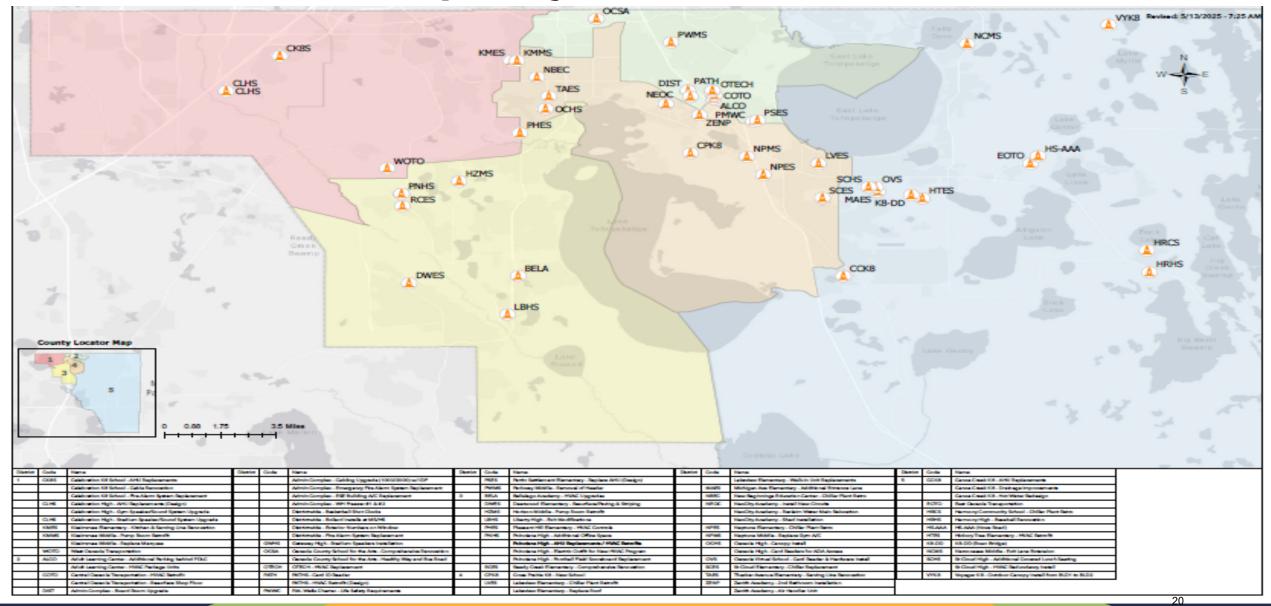
## **Projects in Design**

<u>Project</u>	<u>Budget</u>	<b>Construction NTP</b>
K8 "DD" Roan Bridge	\$ 73,495,989	TBD
CLHS- Replace Air Handler Unit DESIGN ONLY	\$ 15,000,000	TBD
PSES- Replace Air Handler Unit DESIGN ONLY	\$ 5,500,000	
PMWC- Life Safety Requirements	\$ 5,000,000	
PATH- HVAC Retrofit DESIGN ONLY	\$ 4,500,000	03/03/2025
HTES- HVAC Retrofit	\$ 2,750,000	TBD
CK8S- Cable Renovation	\$ 2,500,000	
ADMIN 1000- Board Room Upgrade	\$ 2,000,000	
TRANS KM- HVAC Retrofit	\$ 2,000,000	03/03/2025
SCHS- HVAC Redundancy Install	\$ 1,540,846	TBD
NEOC- Relocation of Reclaimed Water Main	\$ 1,500,000	TBD
HRCS- Chiller Plant Retrofit	\$ 1,350,000	12/20/2024
NPMS- Replace GYM A/C	\$ 1,300,000	TBD
NBEC- Chiller Plant Retrofit	\$ 1,250,000	12/20/2024
NPES- Chiller Plant Retrofit	\$ 1,250,000	12/20/2024
LVES- Chiller Plant Retrofit	\$ 1,200,000	TBD
	· .,,	, 22
*Misc. Projects	\$ 5,060,377	
TOTAL	\$ 127,197,212	


## **Projects in Construction**


<u>Project</u>	<u>Budget</u>	<b>Substantial Completion</b>				
HS "AAA" - New Construction	\$218,516,024	05/18/2026				
OCSA- Comprehensive Renovation	\$ 87,700,000	12/12/2025				
K8 School "AA" Kindred	\$ 74,664,024	05/20/2025				
RCES- Comprehensive Renovation	\$ 59,927,402	TBD				
Transportation West	\$ 58,697,562	06/18/2025				
Transportation East	\$ 44,435,947	02/13/2025				
PNHS- Air Handling Units & HVAC Retro	\$ 12,300,000	07/01/2026				
CYES HVAC Retrofit	\$ 6,850,000	03/04/2026				
DISTRICT- Fire Alarm System Replacement	\$ 5,655,907					
ZENP- Air Handling Units (Outside Units)	\$ 3,400,000	08/27/2025				
LVES- Replace Roof	\$ 3,280,000	11/06/2025				
OTECH- HVAC Replacement	\$ 2,800,000	04/24/2025				
KMES- Kitchen and Serving Line Renovation	\$ 1,900,000	08/01/2025				
TAES- Serving Line Renovation	\$ 1,400,000	08/01/2025				
SCES- Chiller Replacement	\$ 1,200,000	07/15/2025				
ALCO- Replace HVAC Package Unit	\$ 1,018,750	07/15/2025				
*Misc. Projects	\$ 5,176,974					
TOTAL	\$594,066,566					

#### **Map - Project Locations**















#### **HS AAA – New Construction**



#### **HS AAA – New Construction**





#### **HS AAA – New Construction**







#### Admin 2000- WH Freezer #1 & #2





# **OTECH- HVAC Replacement**






#### **KMMS- Replace Marquee**




## **ADMIN 1000- HVAC Installation / Upgrade**






#### **GWHS- Stadium Speakers Install**



#### **GWHS- Stadium Speakers Install**





#### **SCHS- Additional Covered Lunch Seating**



## **TRANS KM- Resurface Shop Floor**



## **RCES- Comprehensive Renovation**



## **RCES- Comprehensive Renovation**



















#### **CCK8- Drainage Improvements Adjacent to Bus Loop**





## **CCK8- Drainage Improvements Adjacent to Bus Loop**





44



# BOARD & SUPERINTENDENT'S COMMENTS

