## THE SCHOOL DISTRICT OF OSCEOLA COUNTY, FLORIDA

817 Bill Beck Boulevard • Kissimmee • Florida 34744-4492 Phone: 407-870-4600 • Fax: 407-870-4010 • www.osceolaschools.net

#### **SCHOOL BOARD MEMBERS**

District 1 — Teresa "Terry" Castillo – Vice Chair

407-577-5022

District 2 – Julius Melendez

321-442-2862

District 3 – Jon Arguello

407-433-9082

District 4 - Heather Kahoun - Chair

689-241-7822

District 5 - Scott Ramsey

321-402-9145



## Agenda

## **Business Advisory Board Meeting Bill Collins Conference Room**

817 Bill Beck Blvd. Kissimmee, FL 34744

Wednesday, August 28, 2024 7:30 A.M.

- 1. Approve Minutes of July 24, 2024
- 2. Review Impact Fee & Sales Tax Report
- 3. Budget Update
- 4. Facilities Update
- 5. Business Advisory Board Meetings Dates
- 6. Next regular meeting: September 25, 2024

Student Achievement – Our Number One Priority

Districtwide Accreditation by the Cognia Global Accreditation Commission

An Equal Opportunity Agency

**Superintendent of Schools** 

Dr. Mark Shanoff

### BUSINESS ADVISORY BOARD MINUTES JULY 24, 2024

Members Present: Mel Welch, Richard Brown, Greg Filak, Clyde Wells, and Shawn Hindle

Others/Guests: Dr. Shanoff, Teresa "Terry" Castillo, Dave Sharma, Scott Knoebel, Sarah Koren, Mari Espinal,

Joan Van Sickle, Maribel Vallellanes, Rhonda Blake, and Luz Skerrett

Location: Bill Collins Conference Room

Mr. Welch called the meeting to order.

#### Minutes

The minutes from the May 22, 2024, meeting were approved with all ayes.

#### • Impact Fee and Sales Tax Reports

Staff reviewed the Impact Fee & Sales Tax Reports for the period ending May 31, 2024. Mrs. Vallellanes invited the BAB members to the Budget Hearing on July 30<sup>th</sup>.

The topic of Impact Fee Credits was discussed.

#### Superintendent

Superintendent Shanoff welcomed the Board. He reported that Governor DeSantis has appointed Scott Ramsey as a new School Board Member for District 5, and that District Leaders will meet with him this week.

There was discussion on the Family Empowerment Scholarship program and how it is impacting public education.

Superintendent Shanoff stated that the State Board will meet this week at Valencia College to adopt school grade cut scores. He expressed satisfaction with school grades and the district's overall progress. He stated that Osceola County does not have any failing schools.

Dr. Shanoff mentioned that he had just returned from a Superintendents' conference related to safety and security.

Superintendent Shanoff stated that a new School Transformation Department has been created, which will work with elementary schools that require additional support to improve educational achievement. He also provided an overview of the District's hiring initiatives. He mentioned that the district's vacancies were 98% filled.

Board Member Filak inquired about the dissolution of ESSER funds and the impact it would have on afterschool tutoring programs. Superintendent Shanoff assured the Board that the District will continue funding tutoring programs.

#### • Facilities Update & Planning Department

Mr. Sharma presented a Facilities Programs Update on Projects in Planning, Projects in Design, and Projects in Construction.

### BUSINESS ADVISORY BOARD MINUTES JULY 24, 2024

Staff presented several pictures on the progress at:

- K-8 School "AA" New Construction
- Knights Point K-8
- Voyager K-8
- Gateway High School Comprehensive Renovation
- NeoCity Academy Phase 2 New Construction
- St. Cloud High School Classroom Building Addition
- Transportation East Facility

### **BAB Meeting Dates**

The Business Advisory Board has agreed to meet the 4th Wednesday of every month. The next meeting will be held on Wednesday, August 28, at 7:30 a.m. in the Bill Collins Conference Room.

#### SDOC Business Advisory Board Impact Fee Revenue For the period ending 06/30/2024

	Fiscal Year									
	2019 - 2020 2020 - 2021			21	2021 - 2022		2022 - 2023		2023 - 2024	
MONTH	Revenue	Units	Revenue	Units	Revenue	Units	Revenue	Units	Revenue	Units
July	\$ 10,863,004	1,123	\$ 6,324,659	675	\$ 7,867,108	1,084	\$ 5,415,807	528	\$ 9,238,121	843
August	5,697,497	628	6,155,126	586	14,050,633	1,461	9,012,245	854	7,302,254	654
September	7,885,645	797	5,030,351	541	7,078,583	638	4,335,991	413	5,245,359	491
October	6,923,523	731	7,071,236	887	14,931,045	1,357	5,300,219	546	4,510,898	398
November	5,858,840	584	4,633,389	492	5,234,658	498	4,647,570	453	3,816,927	357
December	5,076,853	560	5,074,262	563	5,604,214	522	6,772,930	602	4,621,355	451
January	4,668,053	547	3,681,511	398	7,663,602	749	5,414,026	502	6,632,104	599
February	4,722,382	458	5,068,058	548	5,186,827	625	9,659,271	971	4,362,748	531
March	7,787,661	837	9,076,345	858	14,706,633	1,385	13,368,299	1,228	3,571,020	310
April	7,099,622	633	9,651,165	1,152	13,532,094	1,491	9,115,326	811	11,238,198	964
May	3,627,116	378	11,320,247	1,065	9,256,530	636	10,021,126	899	9,678,099	824
June**	4,177,704	481	10,042,573	958	5,840,977	544	15,119,365	1,338	6,693,414	595
TOTAL	\$ 74,387,899	7,757	\$ 83,128,923	8,723	\$ 110,952,905	10,990	\$ 98,182,176	9,145	\$ 76,910,497	7,017

Number of Units Detail	Number of Units Detail							
		Osceola	City of	City of St				
Type of dwelling	Total Units	County	Kissimmee	Cloud				
Single Family	369	261	2	106				
Single Family-S/T rental	0	0	0	0				
Single Family-Credits	0	0	0	0				
Townhomes	209	173	12	24				
Townhomes-S/T rental	0	0	0	0				
Condominiums	0	0	0	0				
Multifamily	14	0	0	14				
Mobile Homes	3	3	0	0				
Total	595	437	14	144				

Budget	
Forecasted Revenue	\$ 85,000,000

Fund Balance	
Actual Fund Balance	\$ 240,674,790
Budgeted Fund Balance	\$ 139,328,411

### SDOC Business Advisory Board Impact Fee Expenditures For the period ending 06/30/2024

		Fisca	l Year		
PROJECT NAME	2019 - 2020	2020 - 2021	2021 - 2022	2022 - 2023	2023 - 2024
Buses	822,176	113,116		2,001,708	277,228
Canoe Creek K-8	1,167,050	14,598,151	4,617,185	24,019	410
Harmony Middle School - "Middle School AA"	2,607,661	52,692			
Harmony High School Space Reconfiguration			504,181	1,016,581	20,019
Island Village Elementary "A"	40,856	23,725	1,811,046	29,028,347	2,013,549
Kindred K-8 "AA"				473,539	16,124,924
Knights Point K8 "BB"			9,419,755	13,848,540	47,765,021
Land-Nova Road a/k/a Newman property		8,150,000			
Land-Old Hickory Road				106,084	
Land-Sunbridge				193,887	
Land					10,130,067
Narcoossee Middle School Space Reconfiguration				640,730	1,226,846
NeoCity Academy	2,578,168			5,038,029	22,822,403
Nova Road "AAA"				513,102	4,767,206
Poinciana High School Wing Addition	6,023,094	1,656,129	2,100		
Roan Bridge "DD"				739,407	633,201
St Cloud High School Wing Addition			365	2,218,612	9,535,555
St Cloud High School Wing - Covered Lunch Area					18,871
Tohopekaliga High School	113,141	9,350			
Voyager K8 "CC" (Sunbridge area)			1,364,646	14,421,929	38,082,453
TOTAL	\$ 13,352,146	\$ 24,603,163	\$ 17,719,278	\$ 70,264,514	\$ 153,417,753

## SDOC Business Advisory Board Impact Fee Credits Issued For the period ending 06/30/2024

Entity	Beg. Balance	Issued	Ending Balance
AMH Development, LLC	1,015,000		1,015,000
D.R. Horton	5,795,531	2,133,979	3,661,552
Edgewater Property Florida Holdings, LLC	8,887,702	7,397,850	1,489,852
Tavistock East III, LLC	6,327,500	3,135,180	3,192,320
Tohoqua Development Group2, LLC	7,908,750	3,263,347	4,645,403
TOTAL	\$ 29,934,483	\$ 15,930,356	\$ 14,004,127

		Fisc	al Year			
MONTH	2019 - 2020	2020 - 2021	2021 - 2022	2022 - 2023	2023 - 2024	
July	\$ 3,306,679	\$ 2,707,399	\$ 4,233,071	\$ 3,224,214	\$ 3,239,218	
August	2,454,871	1,882,705	3,005,749	3,278,521	3,227,192	
September	2,186,347	1,675,718	2,424,595	2,877,151	2,777,061	
October	2,945,535	2,964,929	3,958,839	4,801,845	5,072,386	
November	2,346,396	1,911,260	2,621,067	3,079,526	2,974,019	
December	2,355,790	1,940,911	2,787,349	3,011,186	3,051,827	
January	3,683,419	3,485,166	5,332,327	5,974,052	6,007,346	
February	2,446,420	1,999,027	2,641,496	3,135,122	3,147,668	
March	2,474,997	2,045,878	2,917,219	3,238,785	3,349,400	
April	2,812,989	4,174,227	5,835,995	6,141,345	6,471,866	
May	1,116,246	2,805,030	3,344,635	3,408,653	3,224,181	
June*	1,461,649	2,731,593	5,106,584	5,156,604	3,282,542	
TOTAL	\$ 29,591,338	\$ 30,323,843	\$ 44,208,926	\$ 47,327,004	\$ 45,824,706	

Budget	
Final Budget: Forecasted Revenue	\$ 44,000,000

Fund Balance	
Actual Fund Balance	\$ 114,179,332
Budgeted Fund Balance	\$ 95,155,414

			Fiscal Year		
Type of Expenditure	2019-2020	2020-2021	2021-2022	2022-2023	2023-2024
Debt Service	\$ 7,035,848	\$ 7,779,523	\$ 15,090,580	\$ 15,136,099	\$ 15,138,97
Community Boursestions					
Comprehensive Renovations	14.444.067	2 745 204	20.000	7.500	
Denn John Middle School	11,114,867	2,745,381	20,900	7,500	
Gateway High School	388	756,836	3,799,685	50,415,758	35,680,17
Michigan Avenue Elementary School	1,735,726	1,152,483	-	17,520	7,28
Osceola County School of the Arts				396	373,94
Reedy Creek Elementary School		16,233	10,548	16,235	644,61
St. Cloud Middle School	23,942,794	8,923,615	-	10,000	15,15
Subtotal Comprehensive Renovations	\$ 36,793,775	\$ 13,594,548	\$ 3,831,132	\$ 50,467,409	\$ 36,721,10
Other maintenance & renovation projects					
Carpet Replacements/Flooring					
Adult Learning Center	\$ -	\$ 36,153	\$ -	\$ -	\$ -
Boggy Creek Elementary School	11,125.00				
Celebration K-8 School		127,599.00	167,707.00		
Chestnut Elementary School		188,853.00	110,489.00		
Cypress Elementary School		36,132	,		
Deerwood Elementary School	455,336				
Discovery Intermediate School	54,027				
East Lake Elementary School	42,221				
Flora Ridge Elementary School	42,221			200,579	135,63
		220.452	CC CCA	200,379	133,03
Harmony Community School		220,152	66,664	FF 070	
Highlands Elementary				55,879	
Kissimmee Middle School		71,809			
KOA Elementary	139,245	121,443			
Lakeview Elementary School			201,235	106,148	
Liberty High School				119,747	
Mill Creek Elementary		155,704	158,838		
Narcoossee Elementary School		237,993	27,668		
Neptune Elementary School		16,107		197,069	131,34
Neptune Middle School					
New Beginnings					86,08
Parkway Middle School	139,035				
Poincina High School		104,574			
St Cloud Elementary	142	291,195			
St Cloud High School					281,40
Sunrise Elementary School	265,345	43,314			
Westside K-8	1,493			133,968	
Zenith	, , , ,	31,075		, -	
Chiller Replacements/BAS/					
Boggy Creek Elementary School		138,423			
Celebration High School	1,068,923	232,029			
Central Elementary School	19,249	547,169			
Chestnut Elementary School	13,243	347,203		41,970	937,66
Cypress Elementary School	214,067	391		41,370	337,00
· · · · · · · · · · · · · · · · · · ·		391			
Discovery Intermediate School	223,357	200 5 40			
Flora Ridge Elementary School	235,421	290,548			
Horizon Middle School	205,514				-
Kissimmee Elementary School	251,506				
Kissimmee Middle School					29
Liberty High School	187,192				

Fiscal Year						
	Type of Expenditure	2019-2020	2020-2021	2021-2022	2022-2023	2023-2024
60	отесн			768	408,040	4,550
61	Partin Settlement Elementary School		492,135			
62	Poinciana Academy of Fine Arts	254,165				
63	Poinciana High School	2,644,442	206,953	900		
64	Reedy Creek Elementary School					476,475
65	St. Cloud High School		355,666			
66	Sunrise Elementary School				48,210	783,991
67	Ventura Elementary School					862,099
68	Fencing/Gates:					
69	Adult Learning Center		6,285			
71	Canoe Creek K8			1,382		
74	Central Elementary School	557		7,431	5,953	
75	Cypress Elementary School	5,354				
76	Deerwood Elementary School	25,314				
77	Discovery Intermediate School		12,271			
78	East Lake Elementary School	41,773				
79	Flora Ridge Elementary School	29,083		15,922		
82	Harmony High School	23,152				
84	Highlands Elementary	16,449	7,735			
85	Horizon Middle School					
86	Kissimmee Elementary School		24,628		46,424	
87	Kissimmee Middle School		6,911			162
88	KOA Elementary			2,269	2,682	30,557
89	Lakeview Elementary School	42,148	12,883			6,540
90	Liberty High School		16,333	5,996		
91	Michigan Avenue Elementary School		2,185			
92	Mill Creek Elementary	23,026	8,350	1,966		
93	Narcoossee Middle School				22,683	
94	Neptune Elementary School		10,504	4,103		
96	Osceola High School				79,972	
97	Parkway Middle School		4,785			10,313
98	PATHS	45,404				
99	Pleasant Hill Elementary School	2,251				
100	Poinciana Elementary School	27,326	16,746			
101	Poinciana High School					
102	Reedy Creek Elementary School	4,003	1,947			
103	Ross E. Jeffries Campus	375				
105	St. Cloud Middle School		1,101			
107	Thacker Avenue Elementary				53,892	
108	Tohopekaliga High School	16,544				
109	Ventura Elementary School					1,030
110	Westside K-8	913	4,806			
111	Zenith				32,927	
113	HVAC Repairs/Replacements:					
114	Admin		68	5,398		
115	Celebration High School					362,720
116	Celebration K-8 School	4,924				111,891
117	Central Elementary School					265,514
118	Cypress Elementary School	7,894			1,600,610	3,084,884
119	Deerwood Elementary School	7,758		77,785		
121	Harmony High School	4,478		,	82,957	1,059,244
122	Hickory Tree Elementary School	' '			211,136	8,530
123	Horizon Middle School	152,730	1,891,622	867,237	36,020	-,

				Fiscal Year		
	Type of Expenditure	2019-2020	2020-2021	2021-2022	2022-2023	2023-2024
125	Kissimmee Middle School	152,541	1,906,674	868,821	35,945	
126	Lakeview Elementary School			200,947	175,059	33,288
127	Liberty High School	35,347	3,006			332,678
129	Narcoossee Middle School					652,018
130	Neptune Middle School		11,798	38,998		
131	Osceola High School				3,520	394,309
132	oTECH		35,865	120,219	1,945	142,022
133	Parkway Middle School			-, -	,,	313,706
134	Partin Settlement Elementary School			144,467	9,930	21,150
	Pleasant Hill Elementary School			47,264	3,330	215,822
135	·			47,204		
136	Poinciana High School	22.022				203,142
137	Ross E. Jeffries Campus	23,822				
138	Ventura Elementary School		38,971			
139	Zenith					82,457
140	Painting /other projects (lighting, fans, windows, stage)					
141	ALCO	10,915				
142	Celebration High School	184,120		40,205		
143	Celebration K-8 School	47,509	38,093	64,347		
144	Central Elementary School		24,483	2,018		
145	Chestnut Elementary School			58,448	3,000	
146	Cypress Elementary School	41,882	89,846	27,147		
147	Deerwood Elementary School	47,301	12,471	18,783		
148	Denn John Middle School	.,,551	12,172	20,700		7,984
				365 165	197 206	7,504
149	Discovery Intermediate School	40.144		365,165	187,306	
150	East Lake Elementary School	40,144	9			
151	Flora Ridge Elementary School				77,059	
153	Harmony Community School			72,400		
154 155	Harmony High School Hickory Tree Elementary School			13,168	14,758	1,771
156	Highlands Elementary			58,000	112,371	1,771
157	Horizon Middle School	41,517	15,693	43	111,071	25,354
158	Kissimmee Elementary School	72,387	1,111	4,758	706	-,
159	Kissimmee Middle School		64,550	6,807	10,009	
160	KOA Elementary	35,446	31,806			
161	Lakeview Elementary School			638	86,436	
162	Liberty High School			30,021		72,085
163	Mill Creek Elementary	43,198	53,907	F0.1F0		
164 165	Narcoossee Elementary School Narcoossee Middle School	64,586		59,150	72,575	26,300
168	New Beginnings	04,500		52,000	72,373	20,300
169	Osceola High School		9,000	32,000		191,121
171	отесн	19,898	,		10,348	,
172	Parkway Middle School	44,462				20,236
173	Partin Settlement Elementary School					663
174	Pleasant Hill Elementary School		7,951			
176	Poinciana High School	247,884	1,487,487	26,230	289	
177	Reedy Creek Elementary School St. Cloud Elementary School	67 112		2 661		100 679
179 180	St. Cloud Elementary School St. Cloud High School	67,113	162,424	3,661 22,650		199,678
181	Sunrise Elementary School	225	61,352	22,030		
182	Thacker Avenue Elementary		,			93,161
183	Ventura Elementary School	60,702			9,613	21,276
184	Westside K-8					137,700
185	Zenith					47,674
186	Parking Lot/ Bus Loop/ Concrete / Drainage/ Field-Track	<b>C</b>				
187	ALCO		6,470			
189	Celebration High School	0 420	7,899			
190	Central Elementary School	8,429	6,707			

ſ				Fiscal Year		
	Type of Expenditure	2019-2020	2020-2021	2021-2022	2022-2023	2023-2024
192	Countywide	7,929				
193	Cypress Elementary School					11,723
194	Deerwood Elementary School	19,712				
195	Harmony Community School	4,790				
196	Harmony High School					32,172
197	Hickory Tree Elementary School	4,325				
198	Horizon Middle School	5,540				
199	Kissimmee Middle School					10,000
200	Lakeview Elementary School	7,180	105,680			
201	Liberty High School	14,871	387,554		182,150	
202	Michigan Avenue Elementary School					3,764
204	Narcoossee Elementary School	7,035	8,575			
205	Narcoossee Middle School	433	10,919			
206	Neptune Elementary School		7,357			
207	New Beginnings		,			15,713
208	Osceola High School	15,615				
209	oTECH	1,850	10,579			
210	Parkway Middle School		7,914			197,423
212	Reedy Creek Elementary School		7,055			257,125
213	Thacker Avenue Elementary		7,033		12,021	
214	Transportation				12,021	7,487
215	Ventura Elementary School				3,786	7,407
216	Westside K-8	9,603			3,700	
217	Renovations/Playgrounds/Other	3,003				
- 1	Central Elementary School		47,425			
218	Deerwood Elementary School		59,000	40,704		
219	·		39,000	40,704		297,652
221	Harmony Community School  Horizon Middle School	8,023	7 200	123,520		297,032
222		0,023	7,380	3,970		
223	Lakeview Elementary School			3,970	120 105	
224	Mill Creek Elementary				136,105	
225	Poinciana Elementary		72.754		136,323	
226	Poinciana High School		72,754			
227	Reedy Creek Elementary School		25,600			
228	St Cloud Elementary		23,373			
230	Thacker Avenue Elementary			70,660		
231	Roofing/Gutters/Covered walkways:					
232	Boggy Creek Elementary School		4,709		1,112	18,789
235	Countywide		21,575			
236	Cypress Elementary School		4,918			
238	Discovery Intermediate School	9,082	93,272			
239	Flora Ridge Elementary School					185
242	Kissimmee Elementary School	3,300				
243	Narcoossee Middle School	11,420	108,896			
244	Neptune Elementary School					288
245	Neptune Middle School	131,449				
247	PATHS					48,814
248	Poinciana Elementary School	243,010				
249	Ross E. Jeffries Campus			136,870	4,734	
250	Special Programs					23,280
252	St Cloud Elementary	59,597				
253	Safety & Security Equipment & software	519,017	1,140,922	805,392	1,047,025	656,826
254	Security Modifications and improvements	89,099	1,135,416	296,169	9,464	804,124
255	Technology Infrastructure and equipment	1,263,694	911,184	690,167	4,410,062	2,364,555
- 1	Subtotal Other	\$ 10,619,263	\$ 14,517,814	\$ 6,243,753	\$ 10,240,514	\$ 16,369,317
	TOTAL	\$ 54,448,887	\$ 35,891,885	\$ 25,165,465	\$ 75,844,022	\$ 68,229,458

## SDOC Business Advisory Board Infrastructure Sales Surtax Revenue (1/4 Cent) For the period ending 06/30/2024

Fiscal Year							
MONTH	2020 - 2021	2021 - 2022	2022 - 2023	2023 - 2024			
July	\$ 1,653,542	\$ 1,353,919	\$ 2,120,111	\$ 1,612,100	\$ 1,621,327		
August	1,229,646	940,105	1,503,529	1,639,932	1,613,946		
September	1,094,544	838,579	1,212,424	1,438,628	1,388,582		
October	1,473,660	1,482,953	1,979,577	2,401,219	2,537,149		
November	1,173,745	954,858	1,311,662	1,539,828	1,487,033		
December	1,179,052	971,622	1,395,830	1,505,547	1,525,938		
January	1,842,450	1,742,835	2,667,069	2,987,051	3,003,700		
February	1,224,039	1,000,240	1,321,925	1,567,638	1,573,813		
March	1,237,741	1,023,877	1,458,896	1,620,889	1,674,714		
April	1,406,608	2,085,479	2,921,910	3,070,782	3,237,811		
May	558,604	1,405,131	1,679,869	1,704,516	1,617,360		
June*	731,997	1,365,888	2,553,311	2,579,397	1,641,524		
TOTAL	\$ 14,805,628	\$ 15,165,486	\$ 22,126,113	\$ 23,667,527	\$ 22,922,897		

Budget	
Final Budget: Forecasted Revenue	\$ 22,000,000

Fund Balance	
Actual Fund Balance	\$ 48,090,358
Budgeted Fund Balance	\$ 22,490,199

<sup>\*</sup>Accrual

### SDOC Business Advisory Board Infrastructure Sales Surtax Expenditures (1/4 Cent) For the period ending 06/30/2024

	Fiscal Year									
Type of Expenditure	2019-2020		2020-2021		2021-2022		2022-2023		2023-2024	
Debt Service	\$	6,561,298	\$	6,568,081	\$	6,576,731	\$	6,590,001	\$	8,061,546
Other:										
Athletic Facilities	\$	4,060	\$	-	\$	-	\$	-	\$	1,500,065
Buildings - Transportation East						61,606		1,036,592		14,059,541
Buildings - Transportation West						354		580,566		1,431,250
Buses								4,500,000		5,455,513
Fuel Systems						269,981				
Narcoossee Elementary Bus Loop								7,945		15,745
Neptune Elementary Traffic Solution								976,849		932,261
Neptune Middle Bus Loop								24,838		1,282,096
Remodeling		2,463								
Renovations - Canoe Creek		5,464,569		6,922,315		3,575,898		126,055		2,700
SCHS Synthetic Turf Stadium								91,394		2,074,063
Student Computers		118,972								
Site improvements						123,530				
Technology		7,001								
White Fleet		879,502		83,748		305,146		506,130		756,926
Subtotal Other:	\$	6,476,567	\$	7,006,063	\$	4,336,515	\$	7,850,369	\$	27,510,160
TOTAL	\$	13,037,865	\$	13,574,144	\$	10,913,246	\$	14,440,370	\$	35,571,706



# **Facilities Update**

## **Dave Sharma**

**Business Advisory Board** 

August 28, 2024



## **Agenda**

- 1. Facilities Program Update
- 2. Map Project Locations
- 3. K-8 Kindred "AA" New Construction
- 4. Gateway High School Comprehensive Renovation
- 5. Transportation East- New Construction
- 6. Secured Lobbies
- 7. Misc. Projects

## **Facilities Program Update**

•	Projects in Planning	\$	5,200,000
		•	,

- Projects in Design \$219,598,971
- Projects in Construction \$708,078,583
- Current Program \$932,877,554

# **Projects in Planning**

<u>Project</u>	<u>Budget</u>	Proposed Opening
OCSA Healthy Way and OCSA Bus Route SCES Chiller Replacement	\$4,000,000 \$1,200,000	26/27 TBD
TOTAL	\$5,200,000	

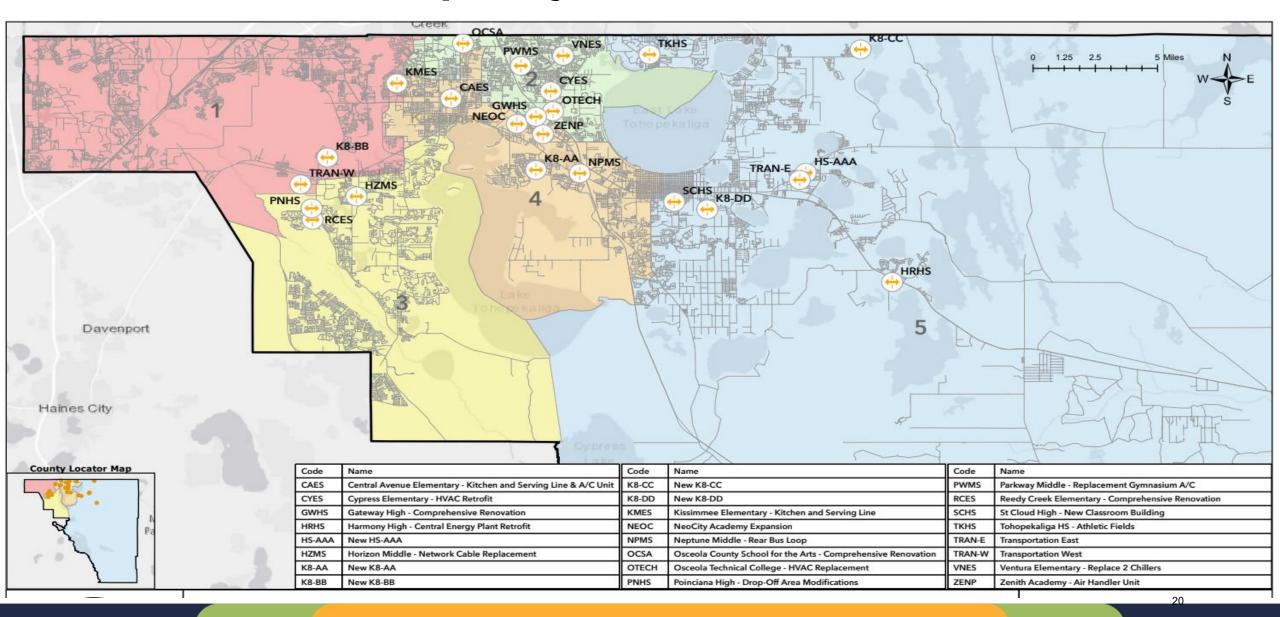
# **Projects in Design**

\$ 73,495,989 \$ 59,927,402 \$ 57,424,640 \$ 10,000,000 \$ 5,000,000 \$ 2,800,000 \$ 2,500,000 \$ 1,500,000 \$ 1,500,000 \$ 1,200,000 \$ 1,200,000	01/06/2025 02/21/2025 10/31/2024 11/05/2024 11/05/2024 10/08/2024 10/08/2024 TBD TBD TBD TBD
\$ 3,050,941 \$ 219 598 971	
	\$ 59,927,402 \$ 57,424,640 \$ 10,000,000 \$ 5,000,000 \$ 2,800,000 \$ 2,500,000 \$ 1,500,000 \$ 1,500,000 \$ 1,200,000 \$ 1,200,000

# **Projects in Construction**

<u>Project</u>	<u>Budget</u>	<b>Substantial Completion</b>
	<del></del>	
HS "AAA" - New Construction	\$218,516,024	05/18/2026
GWHS Comprehensive Renovation	\$103,444,555	07/01/2024
K8 School "BB" West Kissimmee	\$ 75,432,006	06/07/2024
K8 School "AA" Kindred	\$ 74,664,024	05/20/2025
K8 School "CC" East Narcoossee	\$ 67,635,354	06/28/2024
Transportation West	\$ 58,697,562	06/18/2025
Transportation East	\$ 44,435,947	10/31/2024
NeoCity Academy Phase 2	\$ 37,348,885	07/05/2024
CYES HVAC Retrofit	\$ 6,893,373	08/01/2024
KPK8 Lane Extension and Temporary Signalization	\$ 4,000,000	09/19/2024
TKHS Athletic Fields	\$ 3,138,336	08/01/2024
PWMS Replace Gym A/C Unit	\$ 1,300,130	09/06/2024
CAES Replace A/C Unit	\$ 1,253,350	08/30/2024
HZMZ – Central Cabling Replacement	\$ 1,200,000	08/01/2024
VNES Replace 2 Chillers	\$ 1,148,104	08/09/2024
*Misc. Projects	\$ 8,970,933	
TOTAL	\$708,078,583	

## **Map - Project Locations**



# **K8 - AA Kindred New Construction**



# **K8 - AA Kindred New Construction**



# **K8 - AA Kindred New Construction**



# **GWHS Comprehensive Renovation**



## **Transportation East Facility - New Construction**



## **Admin 1000 - Secure Lobby**



# **BCES - Secure Lobby**



# **CK8S - Secure Lobby**



# **CNES - Secure Lobby**



# **HRMS - Secure Lobby**



# **OTECH E - Secure Lobby**



**PSES - Secure Lobby** 



**ZENP - Secure Lobby** 



## **SCHS - Secure Lobby**



**TAES - Secure Lobby** 



# BELA - HVAC Upgrades/Replacements



# **CAES - Replace A/C Units**





# **CAES - Replace A/C Units**






## **CK8S - Covered Structure for Outdoor Eating Space**




#### **CYES - HVAC Retrofit**





## **DWES - Walk In Cooler / Freezer Replacement**





## **HZMS - Network Cabling Replacement**





# **KMMS Building Refresh**



# NCMS - Replace Chiller Pumps and Re-Pipe





# NCMS - Replace Chiller Pumps and Re-Pipe



#### **PHES - Exterior Doors for the Front Office**



# PHES - Replace Fan Coil Units Bldg. 7





# **PWMS - Replace Gym A/C Unit**





# **PWMS - Replace Gym A/C Unit**





# RCES - Replace Bldg. 2 Chiller



#### **TKHS - Athletic Fields**





# BOARD & SUPERINTENDENT'S COMMENS



# State economists increase Florida general-revenue projections by \$2 billion

by **Jim Turner | News Service of Florida** Posted 8/15/2024 Updated 1 week ago

TALLAHASSEE --- State economists on Wednesday increased general-revenue projections by a total of about \$2 billion for the current fiscal year and next year, giving a boost to lawmakers as they start preparing to draw up a budget during the 2025 legislative session.

A panel of economists known as the Revenue Estimating Conference said about half of the projected increase is tied to anticipated earnings on historically high state investments receiving favorable interest rates.

But economist Amy Baker, coordinator of the Legislature's Office of Economic & Demographic Research, said some economic uncertainty remains about consumer savings levels and global issues, such as conflicts in the Middle East that could have a spillover effect on oil and gas prices.

"We didn't dramatically change our outlook on anything," Baker said. "We're fine-tuning our outlook. We're changing the timing on certain events happening. But out of a \$50 billion general-revenue fund, we didn't materially reshape any part of that."

The projections replaced estimates issued in January and will be updated before lawmakers return for the 2025 session, which begins March 4.

Senate President Kathleen Passidomo, R-Naples, said in a memo to senators that the increased revenue estimates demonstrate "Florida's economy is healthy and growing."

"While there are always some economic uncertainties, we are a little stronger now than we were earlier this year," Passidomo wrote.

Passidomo said the new estimates will be incorporated into a long-range financial outlook that a joint legislative panel is expected to approve next month. She said that outlook also will reflect the end of three years of "higher, nonrecurring pandemic-era spending" fueled by federal money.

"We know the timeline to spend pandemic funds is coming to (an) end, and we will need to continue to make smart, fiscally-responsible adjustments to align our budget with post-pandemic level spending that is balanced and sustainable for the long term," Passidomo wrote.

The economists added \$934.3 million to revenue projections for the current fiscal year, which started July 1, and \$1.1 billion for the 2025-2026 fiscal year.

Projected earnings on state investments were increased by \$546.4 million for the current fiscal year and \$478.1 million for the 2025-2026 fiscal year.

Estimates of sales taxes, which traditionally make up the largest source of general revenue, were increased by \$504.7 million over the two-year period. Estimates of corporate-income taxes were increased by \$462.5 million.

The forecast continues to project a "soft" landing for the economy. Last year, the economists removed the prospects of a "mild" recession that had been in earlier forecasts.

But the panel has long expressed concerns about the personal savings rate. Consumers socked away cash early in the COVID-19 pandemic, but the savings rate has dropped.

"Not everyone, but a significant number of people, have now run through any savings they've had," Baker said. "They're starting to max out on their credit cards, and they still face prices that are still high, and we're not caught. We're not calling for disinflation anywhere in our forecast. So, they're being challenged. We're cognizant of that."

On Wednesday, the U.S. Bureau of Labor Statistics posted a 2.9 percent year-over-year increase in the consumer price index, the smallest in more than three years. While grocery prices are up 1 percent from a year ago, housing costs continue to push upward, which remains a key issue in Florida.

The new inflation rate is expected to allow Fed officials to lower interest rates in September.

Florida Trend

#### **SALES TAX HOLIDAYS 2024-2025**



The 2024 Florida Legislature passed, and Governor DeSantis signed into law, four sales tax holidays. The calendar below details the dates for each exemption period. For more information, visit <u>floridarevenue.com/salestaxholidays</u>.

SALES TAX HOLIDAY	<u>BEGINS</u>	<u>ENDS</u>	<u>LENGTH</u>
Disaster Preparedness	June 1, 2024	June 14, 2024	2 weeks
	August 24, 2024	September 6, 2024	2 weeks
Freedom Month	July 1, 2024	July 31, 2024	1 month
Back to School	July 29, 2024	August 11, 2024	2 weeks
Tool Time	September 1, 2024	September 7, 2024	1 week