THE SCHOOL DISTRICT OF OSCEOLA COUNTY, FLORIDA

817 Bill Beck Boulevard • Kissimmee • Florida 34744-4492 Phone: 407-870-4600 • Fax: 407-870-4010 • www.osceolaschools.net

SCHOOL BOARD MEMBERS

District 1 - Teresa "Terry" Castillo - Vice-Chair

407-577-5022

District 2 - Julius Melendez

321-442-2862

District 3 – Jon Arguello

407-433-9082

District 4 - Heather Kahoun - Chair

689-241-7822

District 5 – Scott Ramsey

407-870-4009



Superintendent of Schools
Dr. Mark Shanoff

Agenda

Business Advisory Board Meeting Bill Collins Conference Room 817 Bill Beck Blvd. Kissimmee, FL 34744

Wednesday, September 25, 2024 7:30 A.M.

- 1. Approve Minutes of August 28, 2024
- 2. Review Impact Fee & Sales Tax Report
- 3. Budget Update
- 4. Facilities Update
- 5. Next regular meeting: October 23, 2024

BUSINESS ADVISORY BOARD MINUTES AUGUST 28, 2024

Members Present: Mel Welch, Richard Brown, Olga Sanchez de Fuentes, Greg Filak, Clyde Wells, Shawn Hindle

& Robert Bass

Others/Guests: Dr. Shanoff, Teresa "Terry" Castillo, Scott Ramsey, Sarah Graber, Dave Sharma, Scott Knoebel,

Sarah Koren, Mari Espinal, Joan Van Sickle, Maribel Vallellanes, Rhonda Blake, and Esther

Vecchitto

Location: Bill Collins Conference Room

Mr. Welch called the meeting to order.

Minutes

The minutes from the July 24, 2024 meeting were approved with all ayes

• Impact Fee and Sales Tax Report

Staff reviewed the Impact Fee & Sales Tax Report for the period ending June 30, 2024.

There was a discussion on:

- Sales Tax Holidays for 2024-2025.
- Article from Service of Florida State economists increase Florida general-revenue projections by \$2 billion.

Superintendent

Superintendent Shanoff welcomed the Board. Dr. Shanoff provided a summary of his goals for this school year:

- o Increase school grades and have only one school at grade C level.
- Change the District's approach to reach a District Grade A level.
- o Ensure distribution of technology devices for schools through a leasing option.

Budget Update

Staff provided a budget update:

- \$77M in impact fees was received last year and the District has budgeted \$85M for this year.
- The district is monitoring legislative action related to school start times and the potential impact on transportation and the related budgetary impact.
- The Final Budget hearing is scheduled for September 10, 2024.
- The School Board has approved annual salary increases for all employee groups. All non-instructional employees are receiving a 4% increase. Instructional will receive a 3% recurring supplement, along with the Teacher Salary Increase Allocation funds in accordance with performance pay requirements (minimum of 1%).

Facilities Update & Planning Department

Mr. Sharma presented a Facilities Programs Update on Projects in Planning, Design, and Construction.

Staff presented several pictures on the progress at:

- K-8 School "AA" New Construction
- o Gateway High School Comprehensive Renovation

BUSINESS ADVISORY BOARD MINUTES AUGUST 28, 2024

- Transportation East New Construction
- Secured Lobbies

There was discussion on the new Safety and Security Laws implementation which requires all doors and gates to the outside of the schools locked at all times.

BAB Meeting Dates

The Business Advisory Board has agreed to meet the 4th Wednesday of every month. The next meeting will be held on Wednesday, September 25, 2024, at 7:30 a.m. in the Bill Collins Conference Room.

Future Business Advisory Board Meeting dates:

- The Board agreed to combine the November and December meetings to be held on December 11, 2024. All ayes.
- The Board agreed to change the February 26, 2025 meeting date to February 19, 2025. All ayes.

SDOC Business Advisory Board Impact Fee Revenue For the period ending 07/31/2024

					Fiscal Ye	ar					
	2020 - 20	21	2021 - 20	22	2022 - 20	23	2023 - 20	24	2024 - 2025		
MONTH	Revenue	Units	Revenue	Units	Revenue	Units	Revenue	Units	Revenue	Units	
Jul	\$ 6,324,659	675	\$ 7,867,108	1,084	\$ 5,415,807	528	\$ 9,238,121	843	\$ 4,276,668	390	
Aug	6,155,126	586	14,050,633	1,461	9,012,245	854	7,302,254	654			
Sep	5,030,351	541	7,078,583	638	4,335,991	413	5,245,359	491			
Oct	7,071,236	887	14,931,045	1,357	5,300,219	546	4,510,898	398			
Nov	4,633,389	492	5,234,658	498	4,647,570	453	3,816,927	357			
Dec	5,074,262	563	5,604,214	522	6,772,930	602	4,621,355	451			
Jan	3,681,511	398	7,663,602	749	5,414,026	502	6,632,104	599			
Feb	5,068,058	548	5,186,827	625	9,659,271	971	4,362,748	531			
Mar	9,076,345	858	14,706,633	1,385	13,368,299	1,228	3,571,020	310			
Apr	9,651,165	1,152	13,532,094	1,491	9,115,326	811	11,238,198	964			
May	11,320,247	1,065	9,256,530	636	10,021,126	899	9,678,099	824			
Jun	10,042,573	958	5,840,977	544	15,119,365	1,338	6,693,414	595			
TOTAL	\$ 83,128,923	8,723	\$ 110,952,905	10,990	\$ 98,182,176	9,145	\$ 76,910,497	7,017	\$ 4,276,668	390	

Number of Unit	s Detail			
		Osceola	City of	City of St
Dwelling	Total Units	County	Kissimmee	Cloud
Single Family	224	148	7	69
SF-S/T rental	0	0	0	0
SF-Credits	0	0	0	0
Townhomes	163	124	0	39
TH-S/T rental	0	0	0	0
Condominiums	0	0	0	0
Multifamily	0	0	0	0
Mobile Homes	3	3	0	0
Total	390	275	7	108

Budget	
Forecasted Rev	\$ 85,000,000

SDOC Business Advisory Board Impact Fee Expenditures For the period ending 07/31/2024

		Fiscal Year			
PROJECT NAME	2020 - 2021	2021 - 2022	2022 - 2023	2023 - 2024	2024-2025
Buses	113,116		2,001,708	277,228	
Canoe Creek K-8	14,598,151	4,617,185	24,019	410	
Harmony Middle School - "Middle School AA"	52,692				
Harmony High School Space Reconfiguration		504,181	1,016,581	20,019	
Island Village Elementary "A"	23,725	1,811,046	29,028,347	2,013,549	417
Kindred K-8 "AA"			473,539	16,124,924	
Knights Point K8 "BB"		9,419,755	13,848,540	47,765,021	
Land-Nova Road a/k/a Newman property	8,150,000				
Land-Old Hickory Road			106,084		
Land-Sunbridge			193,887		
Land				10,130,067	
Narcoossee Middle School Space Reconfiguration			640,730	1,226,846	
NeoCity Academy			5,038,029	22,822,403	
Nova Road "AAA"			513,102	4,767,206	
Poinciana High School Wing Addition	1,656,129	2,100			
Roan Bridge "DD"			739,407	633,201	
St Cloud High School Wing Addition		365	2,218,612	9,535,555	
St Cloud High School Wing - Covered Lunch Area				18,871	
Tohopekaliga High School	9,350				
Voyager K8 "CC" (Sunbridge area)		1,364,646	14,421,929	38,082,453	
TOTAL	\$ 24,603,163	\$ 17,719,278	\$ 70,264,514	\$ 153,417,753	\$ 417

SDOC Business Advisory Board Impact Fee Credits Issued For the period ending 07/31/2024

Entity	Beg. Balance	Previously Issued	Current month	Ending Balance
AMH Development, LLC	1,015,000			1,015,000
D.R. Horton	5,795,531	2,133,979	103,384	3,558,168
Edgewater Property Florida Holdings, LLC	8,887,702	7,397,850	1,489,852	-
Tavistock East III, LLC	6,327,500	3,135,180		3,192,320
Tohoqua Development Group2, LLC	7,908,750	3,263,347		4,645,403
TOTAL	\$ 29,934,483	\$ 15,930,356	\$ 1,593,236	\$ 12,410,891

		Fiscal Year			
MONTH	2020 - 2021	2021 - 2022	2022 - 2023	2023 - 2024	2024 - 2025
Jul	\$ 2,707,399	\$ 4,233,071	\$ 3,224,214	\$ 3,239,218	\$ 5,705,017
Aug	1,882,705	3,005,749	3,278,521	3,227,192	
Sep	1,675,718	2,424,595	2,877,151	2,777,061	
Oct	2,964,929	3,958,839	4,801,845	5,072,386	
Nov	1,911,260	2,621,067	3,079,526	2,974,019	
Dec	1,940,911	2,787,349	3,011,186	3,051,827	
Jan	3,485,166	5,332,327	5,974,052	6,007,346	
Feb	1,999,027	2,641,496	3,135,122	3,147,668	
Mar	2,045,878	2,917,219	3,238,785	3,349,400	
Apr	4,174,227	5,835,995	6,141,345	6,471,866	
May	2,805,030	3,344,635	3,408,653	3,224,181	
Jun	2,731,593	5,106,584	5,156,604	3,282,542	
TOTAL	\$ 30,323,843	\$ 44,208,926	\$ 47,327,004	\$ 45,824,706	\$ 5,705,017

Budget	
Forecasted Rev	\$ 44,000,000

							Fiscal Year		
	Type of Expenditure	2	2020-2021	2	2021-2022	_	2022-2023	2023-2024	2024-2025
Dalitic									
1 Debt Se		\$	7,779,523	\$	15,090,580	\$	15,136,099	\$ 15,138,977	\$ -
	ehensive Renovations								
3 D	Denn John Middle School		2,745,381		20,900		7,500		
	Sateway High School		756,836		3,799,685		50,415,758	35,680,175	
5 N	Aichigan Avenue Elementary School		1,152,483		-		17,520	7,280	
6 C	Osceola County School of the Arts						396	373,941	
	leedy Creek Elementary School		16,233		10,548		16,235	644,618	
8 S	t. Cloud Middle School		8,923,615		-		10,000	 15,150	
9 Subtota	al Comprehensive Renovations	\$	13,594,548	\$	3,831,132	\$	50,467,409	\$ 36,721,164	\$ -
ıo Mainte ı	nance & Renovation projects								
1 Carpe	et Replacements/Flooring								
12 A	dult Learning Center	\$	36,153	\$	-	\$	-	\$ -	\$ -
з В	loggy Creek Elementary School								
15 C	Celebration K-8 School		127,599.00		167,707.00				
16 C	hestnut Elementary School		188,853.00		110,489.00				
17 C	Cypress Elementary School		36,132						
18 D	Deerwood Elementary School								
19 D	Discovery Intermediate School								
20 E	ast Lake Elementary School								
21 F	lora Ridge Elementary School						200,579	135,631	
23 H	larmony Community School		220,152		66,664				
24 H	lighlands Elementary						55,879		
25 K	issimmee Middle School		71,809						
26 K	OA Elementary		121,443						
27 L	akeview Elementary School				201,235		106,148		
28 Li	iberty High School						119,747		
29 N	Aill Creek Elementary		155,704		158,838				
30 N	Jarcoossee Elementary School		237,993		27,668				
32 N	leptune Elementary School		16,107				197,069	131,345	
33 N	leptune Middle School								
34 N	lew Beginnings							86,085	
	TECH								3,60
86 P	arkway Middle School								
89 P	oincina High School		104,574						
12 S	t Cloud Elementary		291,195						
13 S	t Cloud High School							281,405	206,55
	unrise Elementary School		43,314						
15 V	Vestside K-8						133,968		
16 Z	enith		31,075						
7 Chille	er Replacements/BAS								
18 B	loggy Creek Elementary School		138,423						
19 C	elebration High School		232,029						
51 C	Central Elementary School		547,169						

ſ				Fiscal Year		
ľ	Type of Expenditure	2020-2021	2021-2022	2022-2023	2023-2024	2024-2025
52	Chestnut Elementary School			41,970	937,662	
3	Cypress Elementary School	391				
54	Discovery Intermediate School					
55	Flora Ridge Elementary School	290,548				
66	Horizon Middle School				-	
57	Kissimmee Elementary School					
8	Kissimmee Middle School				299	
59	Liberty High School					
50	Narcoossee Middle School	264,718	6,186			
1	oTECH		768	408,040	4,550	
52	Partin Settlement Elementary School	492,135				
53	Poinciana Academy of Fine Arts					
54	Poinciana High School	206,953	900			
55	Reedy Creek Elementary School	-			476,475	
66	St. Cloud High School	355,666				
57	Sunrise Elementary School			48,210	783,991	
88	Ventura Elementary School			,	862,099	
59	Fencing/Gates				,	
0	Adult Learning Center	6,285				
2	Canoe Creek K8		1,382			
5	Central Elementary School		7,431	5,953		
6	Cypress Elementary School		,	,		
7	Deerwood Elementary School					
8	Discovery Intermediate School	12,271				
9	East Lake Elementary School					
0	Flora Ridge Elementary School		15,922			
3	Harmony High School		,			
5	Highlands Elementary	7,735				
6	Horizon Middle School					
7	Kissimmee Elementary School	24,628		46,424		
8	Kissimmee Middle School	6,911		-,	162	
9	KOA Elementary	,	2,269	2,682	30,557	
0	Lakeview Elementary School	12,883	,	,	6,540	
91	Liberty High School	16,333	5,996		, -	
2	Michigan Avenue Elementary School	2,185	, -			
3	Mill Creek Elementary	8,350	1,966			
14	Narcoossee Middle School		,	22,683		
15	Neptune Elementary School	10,504	4,103	,		
17	Osceola High School		, -	79,972		
8	Parkway Middle School	4,785		,	10,313	
99	PATHS	,			-,-	
00	Pleasant Hill Elementary School					
)1	Poinciana Elementary School	16,746				
)2	Poinciana High School	=5,: 16				

ı				Fiscal Year		
ı	Type of Expenditure	2020-2021	2021-2022	2022-2023	2023-2024	2024-2025
103	Reedy Creek Elementary School	1,947				
104	Ross E. Jeffries Campus					
106	St. Cloud Middle School	1,101				
108	Thacker Avenue Elementary			53,892		
109	Tohopekaliga High School					
110	Ventura Elementary School				1,030	
111	Westside K-8	4,806				
112	Zenith			32,927		
114	HVAC Repairs/Replacements					
115	Admin	68	5,398			
116	Celebration High School				362,720	
117	Celebration K-8 School				111,891	
118	Central Elementary School				265,514	
119	Cypress Elementary School			1,600,610	3,084,884	
120	Deerwood Elementary School		77,785			
122	Harmony High School			82,957	1,059,244	
123	Hickory Tree Elementary School			211,136	8,530	
124	Horizon Middle School	1,891,622	867,237	36,020		
126	Kissimmee Middle School	1,906,674	868,821	35,945		
127	Lakeview Elementary School		200,947	175,059	33,288	
128	Liberty High School	3,006			332,678	
130	Narcoossee Middle School				652,018	
131	Neptune Middle School	11,798	38,998			
132	Osceola High School			3,520	394,309	
133	оТЕСН	35,865	120,219	1,945	142,022	
134	Parkway Middle School				313,706	
135	Partin Settlement Elementary School		144,467	9,930	21,150	
136	Pleasant Hill Elementary School		47,264		215,822	
137	Poinciana High School				203,142	
138	Ross E. Jeffries Campus					
139	Ventura Elementary School	38,971				
140	Zenith				82,457	
141	Painting, lighting, fans, windows, stage, etc.					
142	ALCO					
143	Celebration High School		40,205			
144	Celebration K-8 School	38,093	64,347			
145	Central Elementary School	24,483	2,018			
146	Chestnut Elementary School		58,448	3,000		
147	Cypress Elementary School	89,846	27,147			
148	Deerwood Elementary School	12,471	18,783			
149	Denn John Middle School				7,984	
150	Discovery Intermediate School		365,165	187,306		
151	East Lake Elementary School	9				
152	Flora Ridge Elementary School			77,059		

			Fiscal Year		
Type of Expenditure	2020-2021	2021-2022	2022-2023	2023-2024	2024-2025
4 Harmony Community School		72,400			
Harmony High School		13,168			
Hickory Tree Elementary School		-,	14,758	1,771	
Highlands Elementary		58,000	112,371	_,	
8 Horizon Middle School	15,693	43		25,354	
9 Kissimmee Elementary School	25,555	4,758	706	25,55	
Kissimmee Middle School	64,550	6,807	10,009		
KOA Elementary	31,806	0,007	10,003		
Lakeview Elementary School	32,000	638	86,436		
Liberty High School		30,021	30,130	72,085	239,967
Mill Creek Elementary	53,907	30,021		72,003	233,307
Narcoossee Elementary School	33,307	59,150			
		39,130	72,575	26,300	
		52,000	72,373	20,300	
	9,000	32,000		191,121	
	9,000		10.240	191,121	
OTECH			10,348	20.226	
Parkway Middle School				20,236	
Partin Settlement Elementary School				663	
5 Pleasant Hill Elementary School	7,951				
Poinciana High School	1,487,487	26,230	289		
Reedy Creek Elementary School					
St. Cloud Elementary School		3,661		199,678	
St. Cloud High School	162,424	22,650			12,620
Sunrise Elementary School	61,352				
Thacker Avenue Elementary				93,161	
4 Ventura Elementary School			9,613	21,276	
5 Westside K-8				137,700	
Zenith				47,674	
Parking Lot/ Bus Loop /Drainage/ Field-Track					
8 ALCO	6,470				
Celebration High School	7,899				
Central Elementary School	6,707				
Countywide					
4 Cypress Elementary School				11,723	
Deerwood Elementary School					
East Lake Elementary School					5,169
7 Harmony Community School					
8 Harmony High School				32,172	
9 Hickory Tree Elementary School					
Horizon Middle School					
Kissimmee Middle School				10,000	
Lakeview Elementary School	105,680			-,	
Liberty High School	387,554		182,150		
Michigan Avenue Elementary School	307,334		202,133	3,764	
Narcoossee Elementary School	8,575			3,704	
Narcoossee Middle School	10,919				
Neptune Elementary School	7,357				
New Beginnings	7,337			15,713	130,542
				13,/13	130,342
	10.570				
1 OTECH	10,579			407 400	
2 Parkway Middle School	7,914			197,423	
4 Reedy Creek Elementary School	7,055		10.55		
5 Thacker Avenue Elementary			12,021		
6 Transportation				7,487	
7 Ventura Elementary School			3,786		

						Fiscal Year				
Type of Expenditure	2	020-2021	:	2021-2022	2	2022-2023	- 2	2023-2024	20	24-2025
8 Westside K-8										
9 Renovations/Playgrounds/Other										
O Central Elementary School		47,425								
Deerwood Elementary School		59,000		40,704						
Harmony Community School								297,652		
4 Horizon Middle School		7,380		123,520						
5 Lakeview Elementary School				3,970						
6 Mill Creek Elementary						136,105				
Poinciana Elementary						136,323				
8 Poinciana High School		72,754								
Reedy Creek Elementary School		25,600								
o St Cloud Elementary		23,373								
Thacker Avenue Elementary				70,660						
Roofing/Gutters/Covered walkways										
Boggy Creek Elementary School		4,709				1,112		18,789		
7 Countywide		21,575								
8 Cypress Elementary School		4,918								
Discovery Intermediate School		93,272								
Flora Ridge Elementary School								185		
4 Kissimmee Elementary School										
Narcoossee Middle School		108,896								
Neptune Elementary School								288		
7 Neptune Middle School										
9 PATHS								48,814		
Poinciana Elementary School										
Ross E. Jeffries Campus				136,870		4,734				
Special Programs								23,280		
St Cloud Elementary										
zenith										151,63
Safety & Security Equipment & software		1,140,922		805,392		1,047,025		656,826		2,85
Security Modifications and improvements		1,135,416		296,169		9,464		804,124		
Technology Infrastructure and equipment		911,184		690,167		4,410,062		2,364,555		
Subtotal Other	\$	14,517,814	\$	6,243,753	\$	10,240,514	\$	16,369,317	\$	752,94
TOTAL	\$	35,891,885	\$	25,165,465	\$	75,844,022	\$	68,229,458	\$	752,94

SDOC Business Advisory Board Infrastructure Sales Surtax Revenue (1/4 Cent) For the period ending 07/31/2024

	Fiscal Year					
MONTH	2020 - 2021	2021 - 2022	2022 - 2023	2023 - 2024	2024 - 2025	
Jul	\$ 1,353,919	\$ 2,120,111	\$ 1,612,100	\$ 1,621,327	\$ 2,854,134	
Aug	940,105	1,503,529	1,639,932	1,613,946		
Sep	838,579	1,212,424	1,438,628	1,388,582		
Oct	1,482,953	1,979,577	2,401,219	2,537,149		
Nov	954,858	1,311,662	1,539,828	1,487,033		
Dec	971,622	1,395,830	1,505,547	1,525,938		
Jan	1,742,835	2,667,069	2,987,051	3,003,700		
Feb	1,000,240	1,321,925	1,567,638	1,573,813		
Mar	1,023,877	1,458,896	1,620,889	1,674,714		
Apr	2,085,479	2,921,910	3,070,782	3,237,811		
May	1,405,131	1,679,869	1,704,516	1,617,360		
Jun*	1,365,888	2,553,311	2,579,397	1,641,524		
TOTAL	\$ 15,165,486	\$ 22,126,113	\$ 23,667,527	\$ 22,922,897	\$ 2,854,134	

Budget	
Forecasted Rev	\$ 22,000,000

^{*}Accrual

SDOC Business Advisory Board Infrastructure Sales Surtax Expenditures (1/4 Cent) For the period ending 07/31/2024

	Fiscal Year						
Type of Expenditure		2020-2021		2021-2022	2022-2023	2023-2024	2024-2025
Debt Service	\$	6,568,081	\$	6,576,731	\$ 6,590,001	\$ 8,061,546	\$ -
Other:							
Athletic Facilities	\$	-	\$	-	\$ -	\$ 1,500,065	
Buildings - Transportation East				61,606	1,036,592	14,059,541	
Buildings - Transportation West				354	580,566	1,431,250	
Buses					4,500,000	5,455,513	
Fuel Systems				269,981			
Narcoossee Elementary Bus Loop					7,945	15,745	
Neptune Elementary Traffic Solution					976,849	932,261	
Neptune Middle Bus Loop					24,838	1,282,096	
Remodeling							
Renovations - Canoe Creek		6,922,315		3,575,898	126,055	2,700	
SCHS Synthetic Turf Stadium					91,394	2,074,063	
Student Computers							
Site improvements				123,530			
Technology							
White Fleet		83,748		305,146	506,130	756,926	
Subtotal Other:		7,006,063	\$	4,336,515	\$ 7,850,369	\$ 27,510,160	\$ -
TOTAL	\$	13,574,144	\$	10,913,246	\$ 14,440,370	\$ 35,571,706	\$ -



Facilities Update

Dave Sharma

Business Advisory Board

September 25, 2024



Agenda

- 1. Facilities Program Update
- 2. Map Project Locations
- 3. K-8 Kindred "AA" New Construction
- 4. Transportation East- New Construction
- 5. VIC being installed at 57 Facilities

Facilities Program Update

Projects in Planning \$ 5,200	J,UUU
---	-------

- Projects in Design \$221,785,393
- Projects in Construction \$720,508,144
- Current Program \$947,493,537

Projects in Planning

<u>Project</u>	<u>Budget</u>	Proposed Opening
OCSA Healthy Way and OCSA Bus Route SCES Chiller Replacement	\$4,000,000 \$1,200,000	26/27 TBD
TOTAL	\$5,200,000	

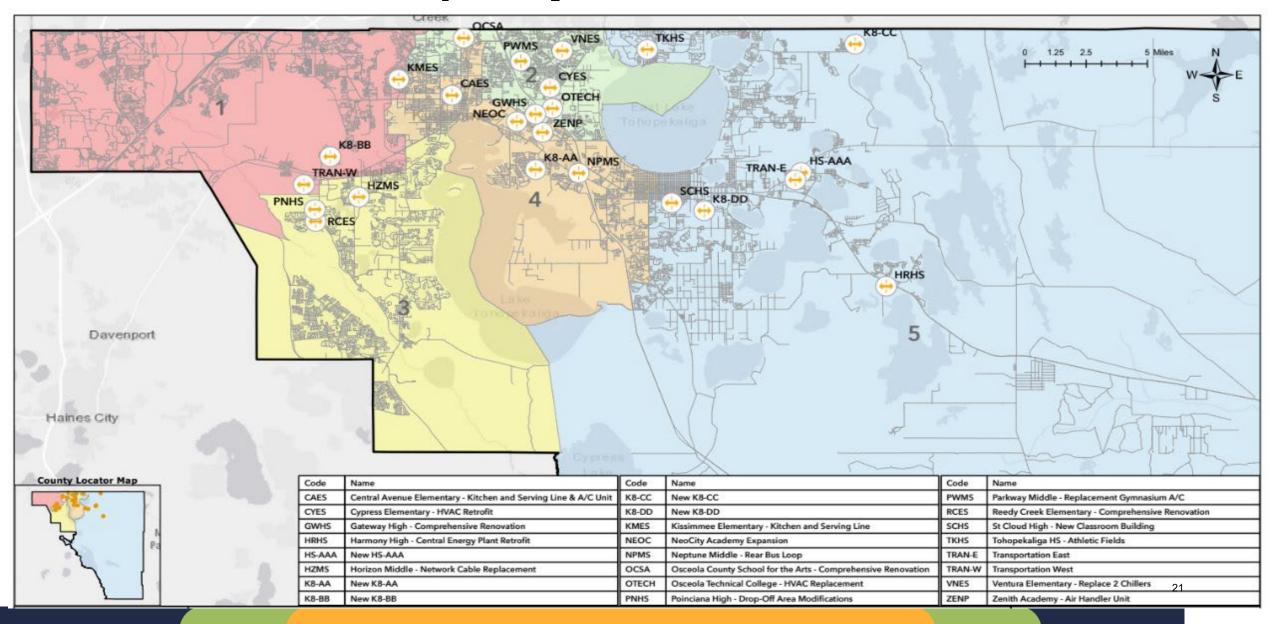
Projects in Design

<u>Project</u>	Budget	Construction NTP
K8 "DD" Roan Bridge RCES – Comprehensive Renovations OCSA - Comprehensive Renovations PNHS – Air Handling Units & HVAC Retro DISTRICT- Fire Alarm System Replacement CK8S – Replace Air Handling Units ZENP – Air Handling Units (outside) ADMIN 1000- Board Room Upgrade	\$ 73,495,989 \$ 59,927,402 \$ 57,424,640 \$ 10,000,000 \$ 5,400,000 \$ 5,000,000 \$ 3,400,000 \$ 2,000,000	01/06/2025 02/21/2025 11/26/2024 11/05/2024 TBD 11/05/2024 10/08/2024 01/13/2025
*Misc. Projects TOTAL	\$ 5,137,362 \$ 221,785,362	

Projects in Construction

<u>Project</u>	<u>Budget</u>	Substantial Completion
HS "AAA" - New Construction	\$218,516,024	05/18/2026
GWHS Comprehensive Renovation	\$103,444,555	07/01/2024
K8 School "BB" West Kissimmee	\$ 75,432,006	06/07/2024
K8 School "AA" Kindred	\$ 74,664,024	05/20/2025
K8 School "CC" East Narcoossee	\$ 67,635,354	06/28/2024
Transportation West	\$ 58,697,562	06/18/2025
Transportation East	\$ 44,435,947	10/31/2024
NeoCity Academy Phase 2	\$ 37,348,885	07/05/2024
SCHS- Classroom Building Addition	\$ 14,177,924	05/01/2024
CYES HVAC Retrofit	\$ 6,893,373	08/01/2024
KPK8 Lane Extension and Temporary Signalization	\$ 4,000,000	11/05/2024
TKHS Athletic Fields	\$ 3,138,336	
OTECH- HVAC Replacement	\$ 2,800,000	04/24/2025
PWMS Replace Gym A/C Unit	\$ 1,300,130	09/20/2024
HZMS – Network Cabling Replacement	\$ 1,200,000	08/01/2024
*Misc. Projects	\$ 6,824,024	
TOTAL	\$720,508,144	

Map - Project Locations




K8 - AA Kindred New Construction




K8 - AA Kindred New Construction



K8 - AA Kindred New Construction


















VIC – 57 Facilities





BOARD & SUPERINTENDENT'S COMMENTS

